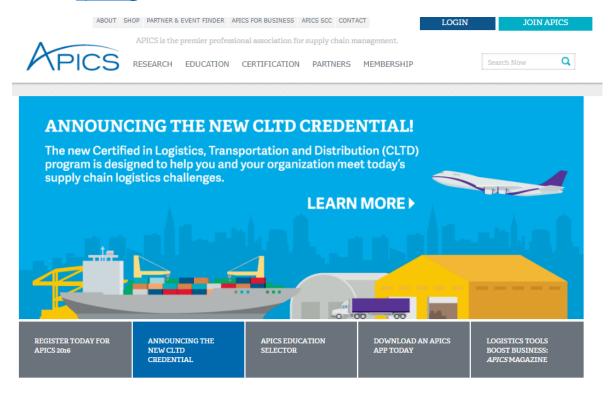
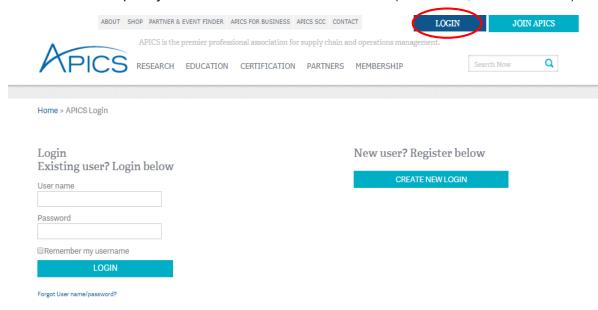


Student: How to access APICS CPIM Online Study Tools

1. Go to apics.org



2. LOGIN will require your APICS User Profile credentials (Username, and Password).





Find courses in

your area

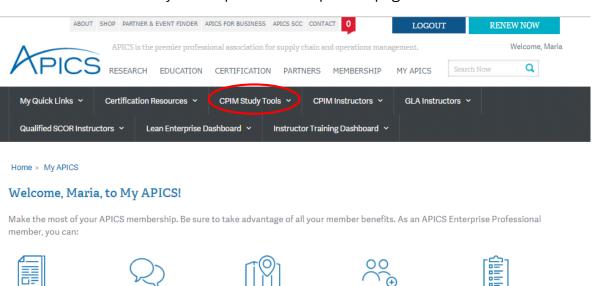
3. Click on MY APICS that appears to the left of the Search box.



4. Select the CPIM Study Tools option at the top of the page.

Connect with

peers in your



Find a local

APICS partner

Visit the APICS

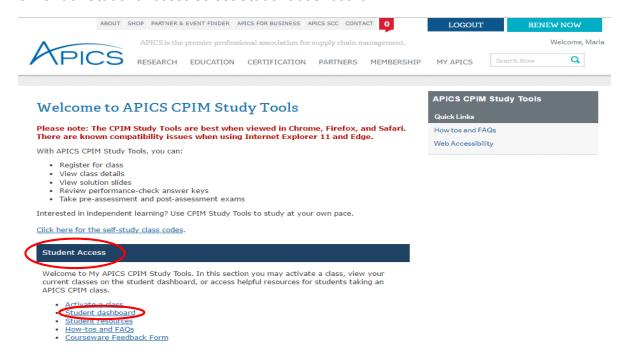
Career Center

Read the latest

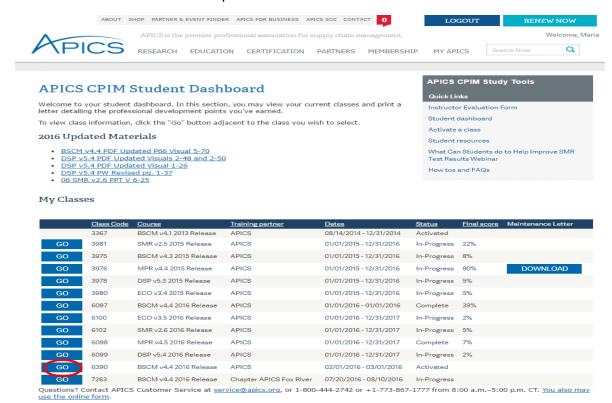
research reports



5. Under Student Access select Student dashboard.

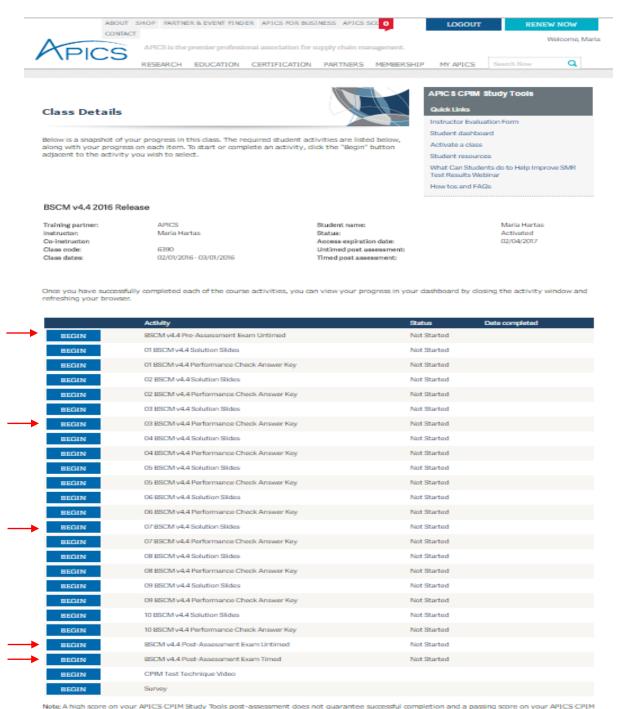


6. You can click on GO to enter a particular Course.





7. The Pre-Assessment, Solution Slides, Performance Check Answer Keys, Post-Assessment Untimed, and Post-Assessment Timed tools can be accessed for the selected course.



Note: A fligh score on your APILS CPIM Study looks post-assessment does not guarantee successful completion and a passing score on your APILS CPIM exams.

Questions? Contact APICS Customer Service at service@spics.org, or 1-800-444-2742 or +1-773-867-1777 from 8:00 a.m.-5:00 p.m. CT. You also reason uses the notities from 8:00 a.m.-5:00 p.m. CT. You also